Morningstar All Growth Managed Account Portfolio

Performance Update | As of 31/12/2023

Risk Level: High Inception: 20 December 2013 Investment Horizon: 10 Years Management Fee: 0.60%

Indirect Costs: 0.14%

Investment Objective

To achieve capital growth through investing in a diversified portfolio of predominantly growth asset classes.

Performance Objective: To deliver outperformance of the asset weighted benchmark over rolling 10-year periods.

Trailing Returns

	1mth (%)	3mth (%)	1yr (%)	3yr (% p.a)	5yr (% p.a)	7yr (% p.a)	10yr (% p.a)	Incp (% p.a)
Portfolio*	3.49	4.49	12.87	8.26	8.80	7.45	7.56	7.56
Asset Weighted Benchmark^	4.82	7.72	15.73	8.12	10.25	8.58	7.99	7.99

Past performance is not a reliable indicator of future performance.

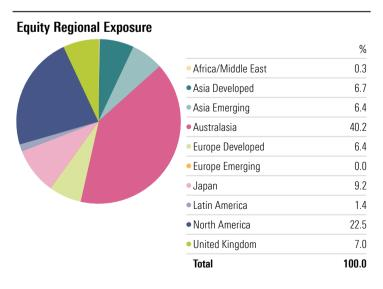
Returns over 12 months are annualised.

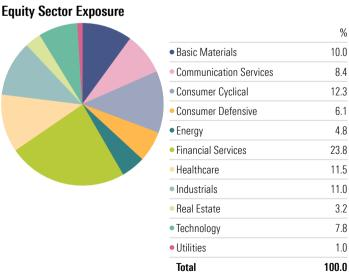


Investment Strategy

An actively managed diversified portfolio of securities with a focus on growth asset classes such as Australian equities, property and global securities. In general, the portfolio's long-term average exposure will be around 98% growth assets and around 2% defensive assets; however the allocations will be actively managed within the allowable asset allocation ranges depending on market conditions.





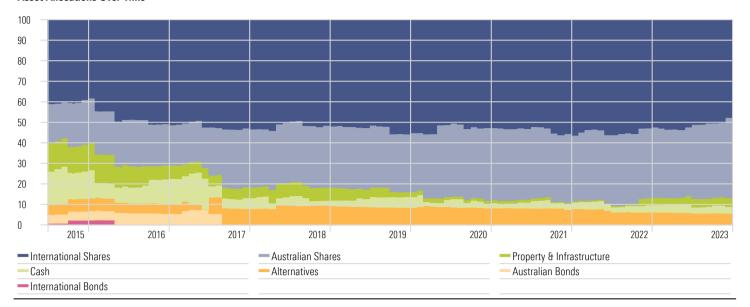


^{*}Investment performance is before tax and the post-fee return is after the standard management fee of 0.60% and indirect costs (both are inclusive of GST). Investment performance is shown from 20/12/2013 and represents modelled performance only and assumes income received is reinvested. An individual investor's performance will differ from the modelled performance depending on factors such as transaction timing, actual management fees, whether income is paid and any divergence from model portfolio weightings. The portfolio may include Funds (including Exchange Traded Funds) which charge management fees and these are an additional cost (captured within the indirect costs) to individual investors and impact their return.





Asset Allocations Over Time



Portfolio Holdings

Holding	Code	Asset	Morningstar	Portfolio	
<u> </u>		Class	Sector	Weighting %	
Morningstar Australian Shares (Zero Fee Class)	10605	Australian Shares	_	13.781	
Morningstar Global Opportunities Class Z	44388	International Shares	_	11.842	
Shares Core S&P/ASX 200 ETF	IOZ	Australian Shares	_	9.023	
Morningstar Int Shares (Zero Fee Class)	11743	International Shares	_	7.066	
Shares MSCI Japan ETF (AU)	IJP	International Shares	_	6.029	
Astar Multi Asset Real Return (Zero Fee Class)	11736	Alternatives	_	5.627	
Norningstar Int Shares (\$A Hedged)(Zero Fee Class)	11745	International Shares	_	5.592	
etaShares FTSE 100 ETF	F100	International Shares	_	3.938	
Shares MSCI South Korea ETF (AU)	IKO	International Shares	_	3.602	
Shares Core MSCI WId Ex Aus ESG ETF	IWLD	International Shares	_	3.564	
Cash	_	Cash	_	3.281	
Shares China Large-Cap ETF (AU)	IZZ	International Shares	_	2.686	
anEck FTSE International Property (Hedged) ETF	_	Property & Infrastructure	_	2.679	
Norningstar International Shrs Actv ETF	MSTR	International Shares	_	2.127	
SL Ltd	CSL	Australian Shares	Healthcare	2.028	
NZ Group Holdings Ltd	ANZ	Australian Shares	Financial Services	1.874	
Vestpac Banking Corp	WBC	Australian Shares	Financial Services	1.747	
Voodside Energy Group Ltd	WDS	Australian Shares	Energy	1.603	
esMed Inc CDR	RMD	Australian Shares	Healthcare	1.429	
Shares Global Consumer Staples ETF (AU)	IXI	International Shares	_	1.263	
ational Australia Bank Ltd	NAB	Australian Shares	Financial Services	1.014	
lewmont Corp Chess Depository Interest	NEM	Australian Shares	Basic Materials	0.936	
amsay Health Care Ltd	RHC	Australian Shares	Healthcare	0.888	
rambles Ltd	BXB	Australian Shares	Industrials	0.868	
lexus	DXS	Property & Infrastructure	Real Estate	0.801	
mcor PLC	AMC	Australian Shares	Consumer Cyclical	0.763	
PT Group	GPT	Property & Infrastructure	Real Estate	0.736	
HP Billiton Ltd	BHP	Australian Shares	Basic Materials	0.707	
nsurance Australia Group Ltd	IAG	Australian Shares	Financial Services	0.700	
ames Hardie Industries PLC DR	JHX	Australian Shares	Basic Materials	0.670	
Nedibank Private Ltd	MPL	Australian Shares	Financial Services	0.591	
DBE Insurance Group Ltd	QBE	Australian Shares	Financial Services	0.545	

3en	chn	ark

Weight	Asset Class	Asset Class Benchmark	Allocation
40%	Australian Shares	S&P/ASX 300 Accumulation Index	100%
48%	International Shares	MSCI All Country World ex Australia Index with net dividends re-invested (Unhedged)	55%
		MSCI All Country World ex Australia Index with net dividends re-invested (A\$ Hedged)	45%
10%	Property Securities and Infrastructure	S&P Global Infrastructure net return Index (A\$ Hedged)	50%
		FTSE EPRA/NAREIT Developed Rental Index (A\$ Hedged)	50%
2%	Cash	Bloomberg AusBond Bank Bill Index	100%



Morningstar's Investment Principles



We put investors first. We believe the firms that put investors first win in the long term because their investors win. Since 1984, Morningstar, Inc. has been helping investors reach their financial goals. Our fiduciary duty to our principals is paramount.

We're independent-minded. To deliver results, we think it's necessary to invest with conviction, even when it means standing apart from the crowd. Our research shows that making decisions based on fundamental analysis, rather than short-term factors and sentiment, delivers better long-term investment results.

We invest for the long term. Taking a patient, long-term view helps people ride out the market's ups and downs and take advantage of opportunities when they arise. Investing with a multi decade horizon aligns with investors focus on increasing their purchasing power over their lifetimes. The long term is the only period where fundamental, valuation driven investing works.

We're valuation-driven investors. Anchoring decisions to an investment's fair value—or what it's really worth—can lead to greater potential for returns. Valuation-driven investing through a long-term focus on the difference between price and intrinsic value enables investors to get more than they're paying for.

We take a fundamental approach. Powerful research is behind each decision we hold, and we understand what drives each investment we analyse. Fundamental investing incorporates a focus on the future earnings of an investment and not its prospective price change.

We strive to minimise costs. Controlling costs helps investors build wealth by keeping more of what they earn. Investment returns are uncertain, but costs are not. Lower costs allow investors to keep more of their returns.

We build portfolios holistically. To help manage risk and deliver better returns, truly diversified portfolios combine investments with different underlying drivers. Portfolios should be more than the sum of their parts. True diversification can have a powerful impact on a portfolio's risk-adjusted returns — but simply holding more investments isn't the same as true diversification.

This document is issued by Morningstar Investment Management Australia Limited (ABN 54 071 808 501, AFS Licence No. 228986) ('Morningstar'). © Copyright of this document is owned by Morningstar and any related bodies corporate that are involved in the document's creation. As such the document, or any part of it, should not be copied, reproduced, scanned or embodied in any other document or distributed to another party without the prior written consent of Morningstar. The information provided is for general use only. In compiling this document, Morningstar has relied on information and data supplied by third parties including information providers (such as Standard and Poor's, MSCI, Barclays, FTSE). Whilst all reasonable care has been taken to ensure the accuracy of information provided, neither Morningstar nor its third parties accept responsibility for any inaccuracy or for investment decisions or any other actions taken by any person on the basis or context of the information included. Past performance is not a reliable indicator of future performance. Morningstar does not guarantee the performance of any investment or the return of capital. Morningstar warns that (a) Morningstar has not considered any individual person's objectives, financial situation or particular needs, and (b) individuals should seek advice and consider whether the advice is appropriate in light of their goals, objectives and current situation. Refer to our Financial Services Guide (FSG) for more information at https://morningstarinvestments.com.au/fsg. Before making any decision about whether to invest in a financial product, individuals should obtain and consider the disclosure document and the Target Market Determination (TMD).